ENGLISH

IST CLASS

PRIM-ED PUBLISHING

MARSHMEADOWS, NEW ROSS, CO. WEXFORD, IRELAND 051 440075 www.prim-ed.ie

PARENT PACK

UNIT 13

DAY 121

1. Fill in *st* or *sp*.

___op

- 2. How many syllables in *over*?
- 3. Change *th* in *path* to *ck* to make a new word.
- 4. Which word starts with st like stand?

best start lost cost

- Add er to quiet to make a new word.
- Add est to quiet to make a new word.
- Add s to cook to mean more than one.
- 8. Add *es* to *catch* to mean more than one.
- Circle the *naming word*.The man is tall.
- 10. Unjumble the sentence.
 dog likes My sausages

MY SCORE



DAY 122

1. Fill in *st* or *sp*.

___ot

- 2. How many syllables in *grow*?
- Change sh in smash to ck to make a new word.
- 4. Which word starts with sk like sky?

skull disk kids love

- Add er to cheap to make a new word.
- Add est to cheap to make a new word.
- 7. Add **s** to **shop** to mean more than one.
- 8. Add *es* to *march* to mean more than one.
- Circle the *naming word*.The rug is wet.
- 10. Unjumble the sentence.
 walks Mary to school



UNIT

DAY 123

1. Fill in **st** or **sp**.

ade

- 2. How many syllables in *ask*?
- Change ck in muck to sh to make a new word.
- 4. Which word starts with sp like spin?

caps spade grasp push

- Add er to weak to make a new word.
- Add est to weak to make a new word.
- 7. Add **s** to **ship** to mean more than one.
- Add es to ditch to mean more than one.
- 9. Circle the *naming word*.



10. Unjumble the sentence. you crying? are Why



1. Fill in *st* or *sp*.

__age

- 2. How many syllables in *down*?
- Change p in chip to ck to make a new word.

4. Which word starts with **sw** like **sweep**?



wins saw sweet

- Add er to clean to make a new word.
- Add est to clean to make a new word.
- 7. Add **s** to **chip** to mean more than one.
- 8. Add *es* to *box* to mean more than one.
- **9.** Circle the *naming word*. The knife is sharp.
- 10. Unjumble the sentence. is dinner? What for





DAY 125

1. Fill in *st* or *sp*.

_amp

- 2. How many syllables in *bunny*?
- Change ng in song to ft to make a new word.
- 4. Which word starts with sl like slap?

silly said less slam

- Add er to clear to make a new word.
- Add est to clear to make a new word.
- 7. Add **s** to **chick** to mean more than one.
- 8. Add *es* to *dress* to mean more than one.
- Circle the *naming word*.The car is small.
- 10. Unjumble the sentence. children The tennis love playing

MY SCORE

DAY 126

1. Fill in **st** or **sp**.

___ick

- 2. How many syllables in *well*?
- Change II in spell to nd to make a new word.

4. Which word starts with *dr* like *drop*?

red hard drag do

- Add er to young to make a new word.
- Add est to young to make a new word.
- 7. Add **s** to **chest** to mean more than one.
- 8. Add *es* to *class* to mean more than one.
- Circle the *naming word*.My dog likes barking.
- 10. Unjumble the sentence.
 match won the boys The



UNIT

DAY 127

1. Fill in *st* or *sp*.

oon

- 2. How many syllables in *eleven*?
- 3. Change zz in buzz to s to make a new word.
- **4.** Which word starts with *gr* like *grab*?

crab car girl green

- Add er to high to make a new word.
- Add est to high to make a new word.
- 7. Add **s** to **home** to mean more than one.
- 8. Add *es* to *bush* to mean more than one.



- Circle the *naming word*.The book fell down.
- 10. Unjumble the sentence. sausages Granny in put pan the



DAY 128

1. Fill in *st* or *sp*.

__ace

- 2. How many syllables in *beside*?
- 3. Change **mp** in **jump** to **g** to make a new word.
- 4. Which word starts with tr like trap?

there tree girl two

- Add er to rich to make a new word.
- Add est to rich to make a new word.
- 7. Add **s** to **bone** to mean more than one.



- than one.
- Circle the *naming word*.The bus went by.
- 10. Unjumble the sentence.
 of Kim piece a cake ate





showed

6. asking

7. starts

8. where

9. Ţ

10. dentist

Day 111

1. <u>dr</u>ink

2. 1

3. party

4. popcorn

5. hair

6. hear

7. school

8. sh<u>ell</u>

9. and

10. When

Day 112

1. <u>dr</u>ank

2. 1

3. pull

4. jigsaw

5. pair

6. near

7. bank

8. blush 9. and

10. What

Day 113

1. truck

2. 1

3. fuzz

4. snowman

5. fairy

6. year

7. hospital

8. brush

9. and

10. Where

Day 114

1. drill

2. 1

3. peck

4. handbag

5. aircraft

6. fear

7. shop

8. chest

9. and

10. While

Day 115

1. dress

2. 1

3. mess

4. lighthouse

5. dairv

tear 6.

7. loog

8. third

9. and

10. This

Day 116

1. <u>tr</u>affic

2. 1

3. have

4. sunset

5. lair

6. gear

7. church

8. crown

9. and

10. There

Day 117

1. <u>tr</u>ain 2. 2

3.

sunk 4. hairbrush

5. wheelchair

6. beard

7. museum

8. clock

9. and

10. Now

Day 118

drain 1. 2. 1

3.

cuff 4. toothbrush

5.

hairy 6. clear

7. cinema

8. blank

9. and

10. The

Day 119

1. trunk

2. 1

3. plant

4. cookbook

5. stairs

6. dreary

7. station

8. church

9. and

10. Mv

Day 120

1. tractor

2. 1

3. bath

4. bedtime

5. fair

6. rear

7. library

8. thorn 9.

and

10. They

Day 121

1. stop

2. 2

3. pack 4. start

5. quieter 6. quietest

7. cooks

8. catches

man 10. My dog likes sausages.

Day 122

1. spot

2. 1

9.

3. smack

4. skull

5. cheaper

cheapest 6. 7. shops

8. marches

9. ruq

Mary walks to 10. school.

Day 123

1. <u>sp</u>ade

2. 1

3. mush

4. spade

5. weaker

6. weakest

7. ships

8. ditches 9. dog

Why are you crying? 10.

Day 124

1. stage

2.

3. chick

4. sweet

5. cleaner

cleanest 6.

7. chips

8. boxes

9. knife

10. What is for dinner?

Day 125 <u>st</u>amp

1. 2. 2

3. soft

4. slam

5. clearer

6. clearest

7. chicks

8. dresses

9. car 10. The children love playing tennis.

Day 126

1. stick

2. 1 3.

5.

7.

4. drag

6. youngest

spend

younger

chests 8. classes 9. dog

10. The boys won the match.

Day 127

1. <u>sp</u>oon

2. 3

3. bus

4. green

5. higher highest 6.

7. homes

8. bushes

9. book 10. Granny put

sausages in the pan. Day 128

1. space

2. 2

3. jug

4. tree

5. richer 6. richest

7. bones 8. itches

9. bus 10. Kim ate a piece of

cake. Day 129

1. stone

2.

1 3. hid

4. brain

5. firmer 6. firmest

7. drums 8. grasses

9. room Our teacher likes

chocolate cake.

Day 130

1. stable

4.

2. 1

3. odd

crash 5. cleverer

6. cleverest

7. nests 8. patches

box My friend had

horrible sandwiches. Day 131

1. price

2. 2 3. woke

4. grass

5. Monday 6. uncut

7. afraid 8. Jack does not like rugby.

9. wishes 10. i

Day 132

1. place

2. 3

3. rude

4. track 5. Tuesday

6. unfold

7.

point 8. Molly ran across the

bridge.

9. smashes

10. monday Day 133

1. <u>pl</u>um

2. 3

3. thirst 4. broom

5. Wednesday

6. undress

7. week 8. Cats can see in the

dark. 9. catches 10. tuesday

Day 134

1. <u>pl</u>ane 2. 1

3. nurse 4. crawl

5.

6. unclip 7. dream

Thursday

8. Four mice ran under the gate.

9. fetches 10. wednesday

Day 135

3.

5.

1. <u>pl</u>ant 2. 1

perch 4. frost

Fr<u>i</u>day

6. unroll 7. gave

Our teacher helps us

to read. 9. pushes

10. thursday **Day 136**

1.

7.

8.

print 2. 2 3. smart

4. clock 5. Sat<u>ur</u>day

6. unseen hunter

beside me. 9. itches

10. friday

www.prim-ed.com

NEW WAVE ENGLISH IN PRACTICE - TEACHERS MANUAL •

My best friend sits







List Words	Proofise	Practise	-
College Melles		PIUCIISE	











	List Words	Proctise	Practise	т	D	8
	went					
	spent					
	rent					
	ant					
	pant					
	grant			(
	damp			\mathcal{H}		
	lamp			\mathcal{H}		
	ramp			\mathcal{H}		
	camp	$\left(\begin{array}{c} \end{array} \right)$		\mathcal{H}		
1	jump	\cdot		\mathcal{H}		
	bump	-		\mathbb{H}		
	lump			\mathcal{H}		
	some			\mathcal{H}		

Word Worm

1. Circle each word you can find in the worm.

has

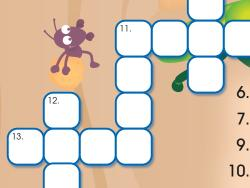


2. Write six list words using letters on the branch.





crossword 3. Use list words to solve the crossword. Across 2. I have one and she __ one. 4. Yesterday, I __ shopping. 5. `I __ you three wishes', said the fairy. 8. We will __ in that field. 10. I have __ all my pocket money. 11. A chunk. 13. To hit or strike.



1. It was so hot the dog began to ____.

3. Money paid for the use of a house.

6. Beside the stairs there is a ____ for wheelchairs.

7. Slightly wet.

9. A small insect.

10. An unknown amount.

11. A light.

12. To leap.

Read and Draw

4. (a) An ant spent the night in a tent.

(b) I can jump over the lamp.









List Words

went

spent

rent

ant

pant

grant

damp

lamp

ramp

camp

jump

bump

lump

some

has

Adding Endings

5. Add endings to make new words.

	Add `s '	Add ' ed '	Add `ing '
pant			
grant			
need			
jump			
rent			

Vowel Sounds

Use 'a', 'e', 'o' or 'u' to complete the list or revision words. Write the word.

(a) s___me

(b) s_w

(c) b_mp

(d) sp__nt

(e) h__s

(f) c__mp



What am I?

I have teeth.

I cut things.

lam a _____. lam a _____

7. (a) I am a tool. (b) You turn me on and off.

I have a plug.

I give off light.

Revision Words

see

been

meet

need

yes

saw

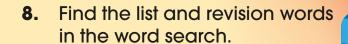








Word Search



went	grant	jump
spent	damp	bump
rent	lamp	lump
ant	ramp	some
pant	camp	has
see	been	meet
need	yes	saw

S	р	е	n	t	С	а	m	р
0	b	S	r	I	У	е	S	а
m	е	е	t	u	m	r	t	n
е	е	е	u	m	W	е	n	t
а	n	t	S	р	d	n	е	а
g	r	а	n	t	а	t	е	j
h	i	S	I	а	m	р	d	u
a	е	r	а	m	р	b	е	m
S	а	W	0	n	b	u	m	р

Memory Master

- Circle the correctly spelled word from the three choices below. Write the word from memory.
 - (a) some sume soam
 - (b) maet mete meet
 - (c) bumb bump dunb

Word Meanings

- 10. Match each word to its meaning.
 - (a) ramp
 - (b) damp
 - (c) rent
 - (d) need

- money for use of a house
- an urgent want
- slope joining two levels
- a bit wet





ent, ant, amp, ump

List Words	Word Building
went	go, going
spent	spend, spends, spending
rent	rents, rented, renting
ant	ants
pant	pants, panted, panting
grant	grants, granted, granting
damp	dampen, dampness
lamp	lamps
ramp	ramps
camp	camps, camped, camping, camper
jump	jumps, jumped, jumping, jumper
bump	bumps, bumped, bumping, bumper
lump	lumps
some	
has	have, had, having
Revision Words	Word Building
see	saw, seeing, sight
been	be, being, beings
meet	meets, met, meeting
need	needs, needing
yes	
saw	see, seeing, sight

S	р	е	n	1	С	а	m	р
0	b	S	r	_	У	Ф	S	а
m	е	е	†	u	m	r	t	n
е	е	е	u	m	W	е	n	t
а	n	†	S	p	d	n	е	а
g	r	а	n	†	а	t	е	j
h	i	S		а	m	p	d	u
а	е	r	а	m	р	b	е	m
S	а	W	0	n	b	u	m	р

Unit Focus

- This unit focuses on the blends, 'nf', and 'mp' at the end of words.
- This unit also includes two common, high frequency words, 'some' and 'has'.

Teaching Points

- Identify each blend and how it is represented.
- Sort the list words according to the blend and brainstorm other words to add to each list.

Dictation

- 1. I need a grant for that damp flat before I rent it.
- 2. The dog will pant after running up that ramp.
- 3. The light of my lamp shone on the ant hill where some boys went to camp.
- 4. He has a lump of ice on his bump after falling at the long iump.
- 5. I **spent** too much money in the shop.

Answers

- 1. has, went, ant, some, lump, grant
- 2. jump, pant, rent, camp, ramp, ant
- 3. Crossword Across
 - 2. has
 - 4. went
 - 5. grant
 - 8. camp
 - 10. spent
 - 11. lump
 - 13. bump

Down

- 1. pant
- 3. rent
- 6. ramp
- 7. damp
- 9. ant
- 10. some
- 11. lamp
- 12. jump
- 4. Teacher check.
- pants, panted, panting grants, granted, granting needs, needed, needing jumps, jumped, jumping rents, rented, renting

- 6. (a) some
 - (b) saw
 - (c) bump
 - (d) spent
 - (e) has
 - (f) camp
- 7. (a) saw
 - (b) lamp
- 8. See word search.
- 9. (a) some
 - (b) meet
 - (c) bump
- 10. (a) ramp slope joining two levels
 - (b) damp a bit wet
 - (c) rent money for use of a house
 - (d) need an urgent want

Going fishing

Going fishing

Dad said he would take me to the river and teach me how to fish.

He showed me how to put the bait on the hook, but the hook went into his finger.

So, I had to do it myself.

We put our lines in the water and waited.

I felt a tug on my line and I yelled to Dad.

He told me how to bring in the fish.

It was a very big one!


I put more bait on my line and put it back in the water.

I felt another tug and soon I had another fish.

We went home with ten big fish.

I caught all the fish.

I had a great day, but Dad didn't look very happy.



With your class

Talk about fishing.

- What do you need to take when you go fishing?
- Where can you go fishing?
- What do you need to do to catch a fish?
- What kinds of fish are there?
- Have you been fishing?
- Have you caught a fish?
- Why do you think Dad was unhappy?



With a partner

Tell your partner where you would like to go fishing and why.

Listen to your partner talk about fishing.

Draw where you would like to fish.

Look at the recount

Use the recount on page 14 to complete the page. 1. Write the name of the recount. 2. Where did the recount happen? _____ at school at home at the river at a party in a boat 3. Who was there? 4. Write some of the things they did. 5. Draw what happened at the end.

Read

1. Colour yes or no).
-----------------------------------	----

(a) Mum, Dad and the boy went fishing	yes	no
(b) The boy caught 10 fish	yes	no
(c) Dad caught two fish.	yes	no
(d) The boy was happy	yes	no
(e) They went fishing at the river.	yes	no
(f) The fish were small.	yes	no

Read and think

1. Read the sentences and number them in the right order.

The boy caught 10 fish.	
Dad put bait on his hook.	
They went to the river.	
Dad was sad.	
The boy felt a tug on his line.	~



2. (a) Why do you need to be careful when you put bait on a hook?

(b) Why did Dad have a sore finger? _____

Reading comprehension

_			
	L	-	
	rı	rı	v
		,,	1

1.	Fin	ish the sentences.
	(a)	I think the boy was happy because
	(b)	I think Dad was sad because
	(C)	I think is the better fisherman because he
2.	(a)	Draw a picture about what you think will happen next time they go fishing.
	(b)	Finish the sentence.
		I think next time they go fishing

All about words

1. Read the clue, finish the **er** words and draw a picture.

	river	father	water	mothe	er	finge	r
	(a) She has	children.	(b)	He has chil	dren.		
			<u>e r</u>			<u>e</u>	<u>r_</u>
	(c) A place	to fish.	(d)	It's on your	hand.		
		е	r			е	r
	(e) You drinl						
	(e) Tou diffi	N II.			7		_
		e	r				\
2.	Unjumble th	nese words fro	m the story.				
	(a) upt	(b) asdi	(c)	vrye		
	(d) lal	(e	e) oson	(f)	apyhp _		
3.	What am I?	•	Draw	me with my	friends.		
	I am wet My skin I have fir I can swi	is shiny. ns.					
	l am a						

We can add r to all the vowel sounds to make new sounds.











1. Make words using the middle sound and the letters around it. Draw pictures.






(b) _____



(c) _____

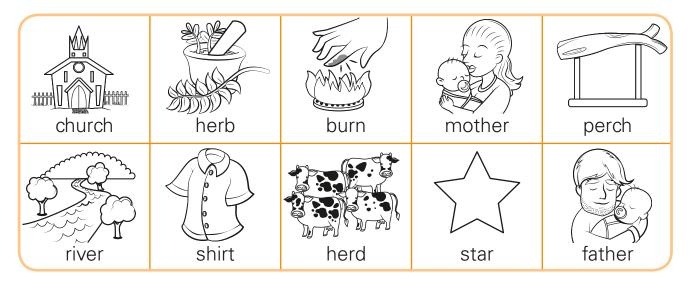


(d) _____

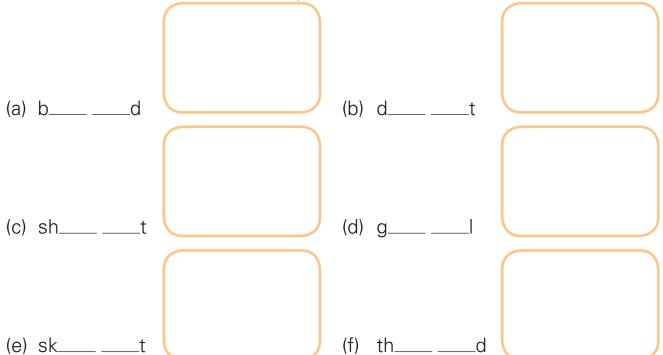


(e) ______


2. Read all the words. Circle the words with er.



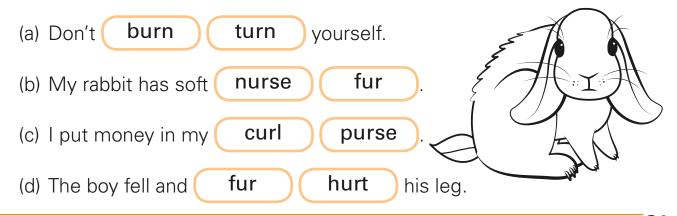
3. Add ir to make words. Draw the pictures.



4. Read the words. Circle the **or** in each word.



5. Colour the boxes with the right words.



Nouns

Nouns are naming words for people, places and things.

1. Circle three places, underline three people and colour three things.

mum	home	teacher
ball	nest	beach
school	boy	cake

Pronouns

Pronouns take the place of a noun; for example: I, me, she, he, you, it.

2. Add a pronoun to each sentence.



____ went to the beach.

____ went too.



____ walks to the park.

____ walks to school.



_____ likes apples.

____ likes them too.




My dog likes _____

because _____ feed _____.



_____ are my friend.

I play with _____.



_____ plays ball.

____ can catch it.

1. Plan a recount about a trip with your dad or a friend.						
TITLE:						
ORIENTATION:						
Where?						
Who?						
When?						
Why?						
EVENTS:						
What happened?						
CONCLUSION:						
What happened at the end?						

2. Write your recount on a sheet of paper and draw a picture.

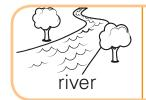
After you finish writing, check these things to make your work better.

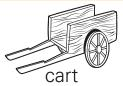
Writing				
Has your recount got a name? yes O no				
Does it make sense? yes O no				
Did you leave out any words? yes O no				
Is it easy to understand? yes O no				
Are the events in the right order? yes Ono				
Spelling				
Did you check your spelling? yes O no				
Words				
Words Did you think of interesting words to use? yes O no				
Did you think of interesting words to use? yes one				
Did you think of interesting words to use?				
Did you think of interesting words to use? yes no Punctuation Did you put a capital letter at the start of every sentence? yes no Did you write people's names with a				

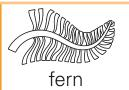
1	ام ام	+-	ميلمما	
Ι.	AUU	ar (0)	ттаке	words.

,		
10	١n	
۱a	, v	

2. Circle the **er** words.












3. Add ir to make words.

- (a) q____t (b) b____t (c) sh____t (d) d____t

4. Circle the **or** sound in the words.



- 5. Colour the box with the right word.
 - hurt (a) I fur my finger.
 - (b) My toy is soft and **furry** turn
 - (c) She has a new purse burnt
 - (d) My mother is a purse nurse
- 6. Circle the place noun, underline the people noun and colour the thing noun.




7. Add pronouns.



My dog has a ball.

_ plays with ___



Mum is baking a cake.

_ will eat _____.

ANSWERS

Procedure 1 How to play hopscotch: pages 1-13

Page 2

Teacher check

Page 3

- 1. How to play hopscotch.
- 2. The procedure tells you how to play hopscotch.
- 3. chalk, an even surface, stones
- 4. 7
- 5. Take, Throw, Hop, Jump, Jump, Pick, Throw
- 6. verbs
- 7. Answers may vary

Page 4

Read

- 1. (a) yes (b) no
 - (c) yes (d) no

Read and think

1.–2. Answers may vary. Teacher check.

Page 5

Think

Teacher check

Page 6

1. A (b) B (c) C (f) D (d) E (g) F (a) G (e) H (h) I (i)

Page 7

- snakes ladders, noughts crosses, hide – seek, cat – mouse, cops – robbers, hot – cold
- 3. (a) tennis (b) football
 - (c) basketball(d) running(e) swimming(f) hockey
 - (g) golf (h) rowing

Page 8

- 1. Teacher check
- 2. (a) ask
 - (c) want (d) both (e) help (f) his

(b) once

(g) her (h) give

Page 9

- 3. (a) your
 - (c) none (d) done
 - (e) there (f) this
 - (h) many

(b) they

- 4. (a) Who
 - (b) Which

(g) where

- (c) What
- (d) Why/When/How
- (e) Where

Page 10

- 1. (a) Take (b) Throw
 - (c) Hop (d) Jump (e) Pick (f) Miss
- Answers may vary. Teacher check.
- 3. quickly slowly, heavily lightly, softly loudly, happily sadly, carefully carelessly

Page 11

Teacher check

Page 12

Teacher check

Page 13

Test

- 1. (a) you (b) they (c) many (d) help
- 2. (a) your (b) done
- (c) where
- (b) Who
- 3. (a) Where (c) What
- (d) Why
- 4. (a) carefully (b) high
 - (c) nicely
- quickly slowly, heavily lightly, happily sadly
- 6. (a) How old are you?
 - (b) I live in a blue house.
 - (c) Which one do you want?

Recount 1 Going fishing: pages 14-25

Page 15

Teacher check

Page 16

- 1. Going fishing
- 2. At the river
- 3. Dad and the boy
- 4. Answers may include:
 went to the river, baited the
 hooks, the hook went into Dad's
 finger, put their lines in the
 water, yelled, brought in the
 fish, put more bait on, put the
 line back in the water, caught
 another fish, went home
- 5. Teacher check

Page 17

Read

- 1. (a) no (b) yes
 - (c) no (d) yes
 - (e) yes (f) no

Read and think

- 1. (1) They went to the river.
 - (2) Dad put the bait on his hook.
 - (3) The boy felt a tug on his line.
 - (4) The boy caught 10 fish.
 - (5) Dad was sad.
- 2. Answers may include:
 - (a) The hook could go in your finger, your eye, or hurt someone.

Hooks are sharp, dangerous and hard to remove.

(b) The hook went into it.

Page 18

Think

- 1. Answers my include:
 - (a) He caught ten big fish. He caught all the fish. He learnt how to fish.
 - (b) He didn't catch any fish. The hook went into his finger. He didn't do very well.
 - (c) Teacher check
- 2. (a) (b) Teacher check

Page 19

- 1. (a) mother
- (b) father
- (c) river
- (d) finger

- (e) water
- 2. (a) put
- (b) said
- (c) very
- (d) all
- (e) soon
- (f) happy
- 3. I am a fish.

Page 20

- 1. (a) (e) bar, jar, star, far, car
- 2. herb, mother, perch, river, herd, father

Page 21

- 3. (a) bird
- (b) dirt
- (c) shirt
- (d) girl
- (e) skirt
- (f) third
- 4. Teacher check
- 5. (a) burn
- (b) fur
- (c) purse
- (d) hurt

Page 22

- 1. Places: home, beach, school People: mum, teacher, boy Things: ball, nest, cake
- 2. Answers may vary. Teacher check.

Page 23

Teacher check

Page 24

Teacher check

Page 25

Test

- 1. (a) park
- (b) star
- (c) farm
- (d) car
- 2. river, fern, herb
- 3. (a) girl
- (b) bird (d) dirt
- (c) skirt
- 4. Teacher check
- 5. (a) hurt
- (b) furry
- (c) purse
- (d) nurse
- 6. Place: school, People: doctor, Thing: toy
- 7. Answers may vary. Teacher check.

Exposition 1 Talking in class: pages 26-39

Page 27

Teacher check

Page 28

- 1. Talking in class
- 2. He/She wants to be able to talk in class.
- 3. Answers may include:

We learn by talking to people. His/Her brother learns a lot by using 'Think, Pair, Share'.

Listening is boring.

Talking helps you to concentrate.

If we weren't meant to talk, why do we have tongues?

4. All teachers must let us talk.

Page 29

Read

- 1. (a) no
- (b) yes
- (c) yes
- (d) yes
- (e) ves

Read and think

1.–3. Answers will vary.

Page 30

Think

Teacher check

Page 31

1.-2. Teacher check

Page 32

- 3. (a) (i) toothbrush
 - (ii) cowboy
 - (iii) seashell
 - (iv) goldfish
 - (b) (i) fire + place
 - (ii) straw + berry
 - (iii) home + work
 - (iv) up + stairs

 - (v) scare + crow

Page 33

- 1. (a) house
- (b) mouth
- (c) round (d) cloud

- (e) shout (f) ground
- 2. (a) down (b) brown
 - (c) clown (d) cow
- 3. Teacher check
- 4. (a) cook
- (b) Look
- (c) book
- (d) wood

Page 34

- 5. (a) paw (b) lawn
 - (c) claw
- (d) fork
- (e) saw
- (f) short
- (g) corn
- (h) sport
- (i) storm
- (j) jaw
- 6. Teacher check
- 7.

		1			$\overline{}$	
(W)	b	k	I	а	t	b
V	a	m	B	n	(d)	k
r	е	$\langle \rangle$	d	e	g	П
q	a	d	Xk>	n	О	а
(w/	p	1	C	1	h	t
C	a	m	f	j	n	S
(t/	k	I	а	h	6	g

- 8. (a) 2
- (b) 3
- (c) 2
- (d) 2
- (e) 1
- (f) 2

Page 35

- 1. (a) and
- (b) and
- (c) and, but (d) because
- 2. (a) My friend is pretty and kind.
 - (b) My cat eats chicken but doesn't eat fish.
 - (c) We looked carefully as we crossed the road.

Page 36

Teacher check

Page 37

Teacher check

Page 38

Test

- 1. (a) mouse
- (b) sound
- (c) south
- (d) shout